## New Ivalo<sub>®</sub> Finiré<sub>m</sub> LED Recessed Lighting

Works with RadioRA<sub>®</sub> 2 and HomeWorks<sub>®</sub> QS whole home control systems





# LED Recessed Lighting

#### Introducing Finiré...

Finiré eliminates guesswork by ensuring 100% compatibility between LED fixtures, drivers, and controls. It also guarantees high efficacy performance with smooth, flicker-free dimming from 100% down to 1%.

This complete solution combines an architectural-grade fixture with a highperformance Hi-lume® LED driver designed to work with Lutron HomeWorks® QS, RadioRA® 2 systems, and compatible Lutron dimmers/controls.

#### Offer Your Customers:

**High-quality light output:** Proprietary lowglare blended lensing system provides the pleasing appearance of an incandescent while surpassing the energy efficiency of compact fluorescents. (No multiple shadows, striations, or visible LEDs)

Immediate light output: No warm-up time.

**High performance:** Smooth, flicker-free dimming from 100% down to 1% utilizing Lutron Hi-lume<sub>®</sub> drivers.

**Color temperature options:** Equivalent to the light output of 60–90 Watt incandescent lighting. (see page 5)

**Environmentally friendly:** All fixtures are RoHS compliant.

**High performance:** 3 year warranty. See www.ivalolighting.com for full warranty details.

Manufactured in the USA

#### Why Provide LED Fixtures?

Ensuring compatibility between an LED dimmer, driver, and fixture can be difficult.

Finiré LED recessed lights simplify the specification process by offering a complete energy-saving solution.

Finiré provides both LED light and light control in one source. And having an all-in-one product will help you sell more on every job, grow revenue, and expand your business.

Finiré offers many additional benefits, including:

**Energy compliance:** Integrated OSRAM LED module that meets ENERGY STAR and California Title 24 standards.

**Extended LED lamp and driver life:** Finiré contains a high-performance heat-sink for maximum LED life and the Lutron Hi-lume LED driver—both rated for 50,000 hours.

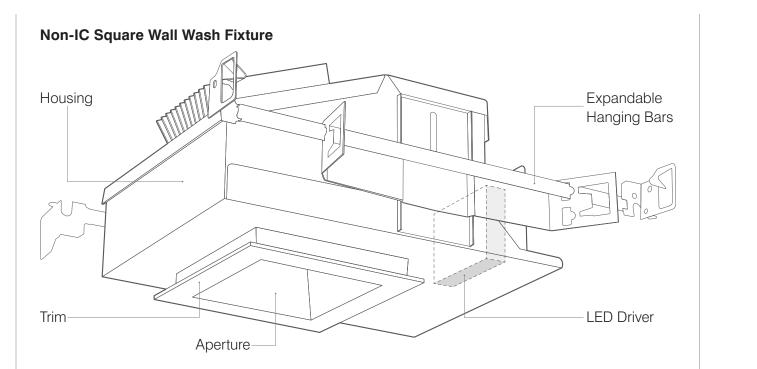
**Versatile design:** Downlight, wall wash and adjustable fixture options with trim or trimless assemblies.

**Straightforward installation:** Rigid hanging, adjustable, with aim and lock options.

**Project Versatility:** Insulated ceiling (IC) and non-insulated ceiling (Non-IC) options are available.

**Guaranteed compatibility:** The fixtures were designed for ideal compatibility and performance with Lutron drivers and Lutron controls.

**Easy maintenance:** Field-replaceable LED light module and driver.



#### Fixture Types and Options

	Residential	Commercial		
Туре	Downlight*, Wall Wash, Adjustable	Downlight*, Wall Wash, Adjustable		
Size (opening)	4"	4"		
Housing	IC, Non-IC*	IC, Non-IC*		
Aperture Style	Round*, Square	Round*, Square		
LED Wattage	15W, 18W*	15W, 18W*		
Color Temperature	2700K, 3100K	3500K, 4100K		
Beam	40°, Pinhole, Slotted Pinhole	40°, Pinhole, Slotted Pinhole		
Trim	Round*, Round Trimless, Square, Square Trimless	Round*, Round Trimless, Square, Square Trimless		
Hanging	12–24" Expandable* Bars, 6–12" Expandable Bars, C-channel	12–24" Expandable* Bars, 6–12" Expandable Bars, C-channel		
Control Method	Forward Phase 2-wire to 1% <sup>†</sup> , Lutron 3-wire to 1%	EcoSystem <sub>®</sub> (3-wire) to 1%, Lutron 3-wire to 1%		
Ceiling Thickness	None*, 1", 1.5", 2" Plaster Rings	None*, 1", 1.5", 2" Plaster Rings		

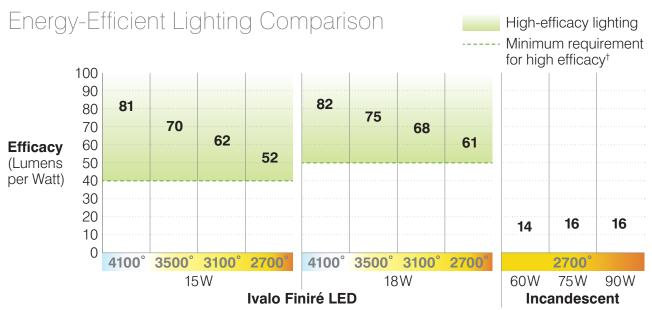
Square Trimless     •     •       Square Pinhole     •     •       O     O     O       Round*     Round     Round       Round*     Round     Round       Pinhole     Slotted Pinhole       Square     Square       Square     Square       Square     Square       Square     Square       Square     Square       Pinhole     Slotted Pinhole       Solite.*     Glass       None		Matte White*	Matte Black	Soft Glow Metal	Clear Bright Alzak	Wheat Alzak	Oil-Rubbec Bronze
Round Trimless     •     •     •     •     •       Round Pinhole     •     •     •     •     •       Round Slotted     •     •     •     •     •       Square     •     •     •     •     •       Square Trimless     •     •     •     •     •       Square Trimless     •     •     •     •     •       Square Trimless     •     •     •     •     •       Round*     Round     Round     Round     Square     Square     Square       Round*     Round     Round     Round     Square     Square     Square       Pinhole     Slotted Pinhole     Slotted Pinhole     Square     Square     Square       Pinhole     Slotted Pinhole     Slotted Pinhole     Square     Square     Square	De une dit						
Round Pinhole     •     ·     ·       Round Slotted     •     •     •       Square     •     •     •       Square Trimless     •     •     •       Square Pinhole     •     •     •       Round*     Round     Round     Round     Square       Round*     Round     Round     Round     Square       Pinhole     Slotted Pinhole     Square     Square       Round*     Round     Round     Round     Square       Round*     Round     Round     Square     Square       Pinhole     Slotted Pinhole     None     Square							
Round Slotted Pinhole     .     .     .       Square Trimless     •     •     •       Square Trimless     •     •     •       Square Pinhole     •     •     •       Round*     Round Trimless     Round Pinhole     Round Slotted Pinhole     Square Square     Square Square       Round*     Round Trimless     Round Pinhole     Slotted Pinhole     Square Square     Square Square       Lens Options     Micro Prism Solite.*     Frosted Glass     None			•	•	•	•	
quare Trimless       •	ound Slotted	•					
Square Trimless     •     •       Square Pinhole     •     •       O     O     O       Round*     Round     Round       Round*     Round     Round       Pinhole     Slotted Pinhole       Square     Square       Square     Square       Square     Square       Square     Square       Square     Square       Pinhole     Slotted Pinhole       Solite.*     Glass       None	Square	•	•	•			•
Round       Round       Round       Round       Square       Square       Square       Square       Square       Square       Pinhole         Lens Options       Micro Prism       Frosted       Glass       None       Image: Solite*       Image:	Square Trimless	•	•				
Trimless       Pinhole       Slotted Pinhole       Trimless       Pinhole         _ens Options	Square Pinhole	•					
				JUEC PINNOIE		Irimless	Pinhole
	Round	S	o Prism lite*	Frosted Glass			Pinhole
Decorative Trim Options	Round Square	S Micro So	o Prism lite* •	Frosted Glass •	•		Pinhole
Decorative Trim Options Clear Glass Ring Frosted Glass Bezel	Round Square	S So  	o Prism lite* • • •	Frosted Glass • • Frosted Glass	• • Tier Ce	e	tainless Steel
Frosted Glass     Tier Center     Stainless Steel       Clear Glass     Ring     Frosted Glass     Bezel       Round     •     •     •	<b>Round</b> Square Decorative T <b>Round</b>	S So  	o Prism lite* • • • • • • • • • • • • • • • • • •	Frosted Glass • • Frosted Glass Ring	Tier Ce Frosted 0	e	itainless Steel Bezel
Frosted Glass     Tier Center     Stainless Steel       Clear Glass     Ring     Frosted Glass     Bezel       Round     •     •     •	Round Square Decorative T Round	S So  	Prism lite* • • • ONS r Glass •	Frosted Glass • • Frosted Glass Ring •	Tier Ce Frosted 0	e	itainless Steel Bezel
Frosted GlassTier CenterStainless SteelClear GlassRingFrosted GlassBezelRound•••	Round Square	S So  	Prism lite* • • • ONS r Glass •	Frosted Glass • • Frosted Glass Ring •	Tier Ce Frosted 0	e	itainless Steel Bezel

### Finiré Light Output

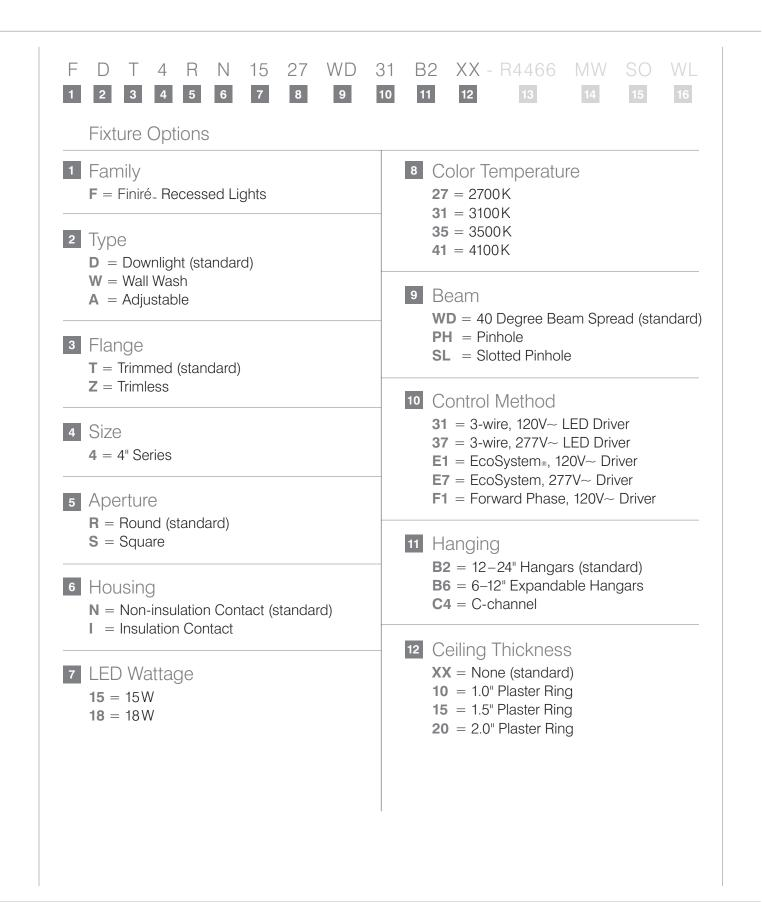
Color Temperature (Kelvin)	LED Wattage	Lumens	Efficacy Lumens/Watt
4100°	15 W	1210	81
	18W	1480	82
3500°	15W	1050	70
	18W	1350	75
3100°	15W	925	62
	18W	1220	68
2700°	15W	780	52
	18W	1100	61

#### Incandescent Light Output

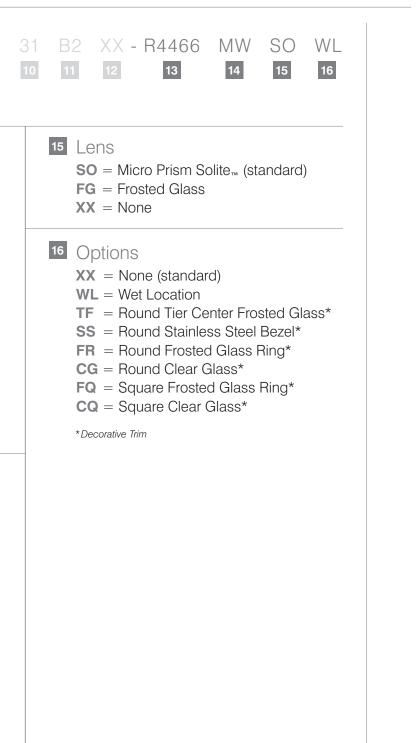
Color Temperature (Kelvin)	Incandescent Wattage	Approximate Lumens*	Approximate Lumens/Watt
.700°	60W	850	14
	75 W	1200	16
	90W	1450	16



How to Specify



F 1	2	T 4 3 4		N 6	15 7		WD 9
	Trim	Optio	ns				
13	R496 R450 R4100 R4100 R040 R020 R020 R400 Z4460 Z4460 Z4960 Z4960 Z4960 Z4900 Z4900 Z4900 Z4900	6 = Roi $6 = Roi 0 = Roi 5 = Roi 4 = Sqi4 = Sqi4 = Sqi4 = Sqi4 = Sqi5 = Trir6 = Trir6 = Trir6 = Trir6 = Trir1 = Trir4 = Trir4 = Trir$	und W und A und P und S uare I uare V uare A uare F nless nless nless nless	/all Wa djusta inhole lotted Downl Vall W Adjust Pinhole Roun Roun Squa	ash able Down Adjus ight /ash able e Dow d Dow d Wall d Adju re Dov re Wal	nlight stable vnlight vnlight Wash ustable vnlight Il Wash	9
14	CL = BL = SG = WE =	h = Matte = Matte = Soft G = Whea = Oil-rul	Bright Black ilow t Alzal	: Alzal K	k		





#### www.ivalolighting.com

Lutron Electronics Co., Inc. 7136 Suter Road Coopersburg, PA 18036-1299

For customer service or quotes call 610.282.7472

© 09/2011 Lutron Electronics Co., Inc. Printed in the U.S.A. P/N 367-2166 REV A

