369-477a 1 09.01.11

LUT-LBX Synthetic Minimum Load

Description

- Provides capability for certain Lutron dimmers to control low-wattage loads from 0 watts up to the dimmer's minimum rating
- Presents a simulated load to the dimmer to meet the minimum load requirements even when the actual load is smaller.
- Works with forward phase or leading edge dimmers and reverse phase or trailing edge dimmers.
- Models available for 120 V $\sim\,$ and 220-240 V $\sim\,$ input power.
- This "load-side" equipment installs on the zone wiring in parallel with the lighting load.
- Dissapates a maximum of 10 watts when the controlling dimmer is near high-end.

Works with:

- GRAFIK Eye_® 3000 Series control units
- LP RPM Dimmimg Modules
- HomeWorks_® RPM Dimming Modules
- HomeWorks_® WPM Dimming Modules
- Neutral-referenced Lutron dimmers
- Two-wire Lutron dimmers.



Available Models

| Input Power | Model Number |
|--------------|---------------|
| 120 V~ | LUT-LBX-WH |
| 220 - 240 V~ | LUT-LBX-CE-WH |

LUTRON SPECIFICATION SUBMITTAL

Page Job Name: Model Numbers: Job Number:

369-477a 2 09.01.11

Specifications

Input

- 120 V∼ 100 mA 50/60 Hz (LUT-LBX)
- 220-240 V∼ 65 mA 50/60 Hz (LUT-LBX-CE)
- Power dissipation less than 10 watts

Sources/Load Types*

Operates these sources when wired in parallel with the load:

- Incandescent (Tungsten)
- Halogen
- Magnetic Low-Voltage Transformer
- Electronic Low-Voltage Transformer
- Lutron Tu-Wire_® Electronic Fluorescent Dimming Ballast
- Neon/Cold Cathode
- LED lighting (refer to Application Note #138 for further details)

Terminals

Accepts up to two 12 AWG (2.5 mm²) wires.

Environment

32 - 104 °F (0 - 40 °C). Relative humidity less than 90% non-condensing.

Mounting

Surface or recess mount indoors only.

EMC Immunity

- Surge protection up to 6 kV, 3000 A, IEEE std. C62.41
- ESD protection up to 16 kV
- * The dimmer must be rated for the load type being used. The LUT-LBX does not change the approved load types of the dimmer, just the minimum load requirement. For example, MLV loads must still be used with MLV dimmers.

LUTRON SPECIFICATION SUBMITTAL

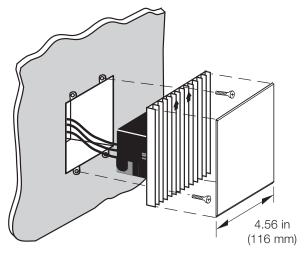
Page Job Name: Model Numbers: Job Number:

Power Interfaces

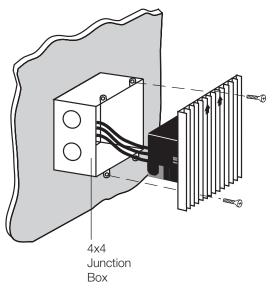
Dimensions and Mounting

- Recess or surface mount in provided 4x4 junction box (Lutron P/N 241-496) 3.5 in (89 mm) deep. Indoors only.
- LUT-LBX generates heat; mount only where ambient temperature is 32 - 104 °F (0 - 40 °C).
- Mount with arrows on yoke facing up to ensure adequate cooling.
- Allow 4.5 in (114 mm) above and below unit and between faceplates when mounting several in a vertical layout.
- For better heat dissipation, surface mount without faceplate.
- Mount so line (mains) voltage wiring is at least 6 ft (1.8 m) from sound or electronic equipment and wiring.
- Mount Interface within 7° of true vertical.

Recess Mount with Faceplate

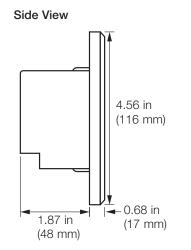


Surface Mount without Faceplate



LUTRON SPECIFICATION SUBMITTAL

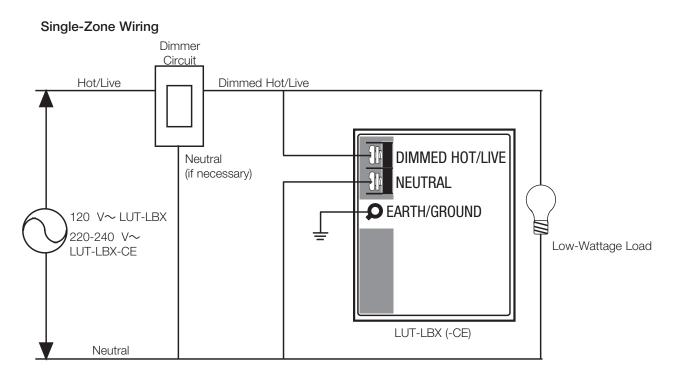
Page Job Name: Model Numbers: Job Number:

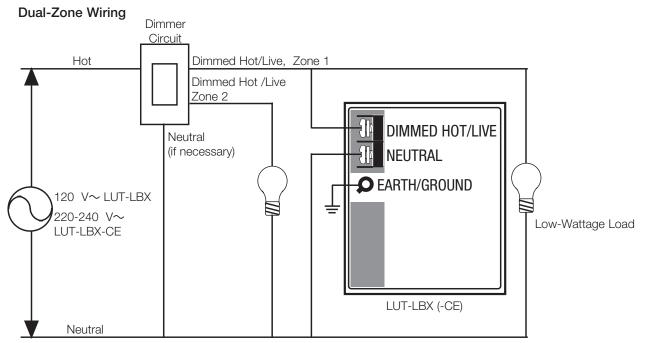


GRAFIK Eye®

Wiring

- Pull 12 to 16 AWG (2.5 1.0 mm²) Copper (Cu) wires (75 °C minimum) for input power and load circuit.
- Strip 0.5 in (12 mm) insulation from wires before connecting.





LUTRON SPECIFICATION SUBMITTAL

