WORLDWIDE HEADQUARTERS

Lutron Electronics Co., Inc. 7200 Suter Road Coopersburg, PA 18036-1299 USA

Toll Free: 1 888 LUTRON1 TEL: +1 610 282 3800 FAX: +1 610 282 1243 intsales@lutron.com

INTERNATIONAL OFFICES

Brazil: São Paulo TEL: +55 11 3257 6745

China: BeijingTEL: +86 10 5925 1340

China: Guangzhou TEL: +86 20 2885 8378

China: Hong Kong TEL: +852 2104 7733

China: Shanghai TEL: +86 21 6165 0990

Colombia: Bogotá

TEL: +57 1 467 2760

France: Paris
TEL: +33 1 56 59 16 64

EUROPEAN HEADQUARTERS

Lutron EA Ltd.
4th Floor
52 Leadenhall Street
London EC3A 2EB, UK
Phone: +44 (0)20 7702 0657
Toll Free: 0800 282 107
Fax: +44 (0)20 7480 6899
lutronlondon@lutron.com

Germany: Berlin

TEL: +49 309 710 4590

India: Bangalore

TEL: +91 80 4030 0485

India: Mumbai TEL: +91 22 4070 0867

India: Gurgaon (New Delhi)
TEL: +91 124 439 0130

Italy: Milan

Tel: +39 800 979 208

Japan: Tokyo TEL: +81 3 6866 8444

Mexico: Chihuahua TEL: +52 (614) 158 3435

ASIAN HEADQUARTERS

Lutron GL Ltd. 390 Havelock Road #07-04 King's Centre Singapore 169662 TEL: +65 6220 4666 FAX: +65 6220 4333 lutronsea@lutron.com

Russia: Moscow

Saudi Arabia: Riyadh TEL: +966 1 462 8000

TEL: +7 495 649 6094

South Africa: Johannesburg

TEL: +27 (0) 83 731 0066

Spain: Barcelona TEL: +34 93 222 11 80


UAE: Dubai TEL: +971 4 299 1224

****LUTRON**

www.lutron.com/asia

The Lutron logo, Lutron, Architrave, GRAFIK T, HomeWorks, Palladiom, seeTouch, Satin Colors, and Signature Series are trademarks or registered trademarks of Lutron Electronics Co., Inc., in the U.S. and/or other countries.

HomeVVorks QS **Keypad Design and Style Guide **LUTRON** HOLIDAY HOMES THE IS BLACK



Palladiom

International 1 1 seeTouch





Pico Controls 27





Palladiom Thermostat



Architectural 15











Signature Series	Architrave	Pico Controls	Tabletop seeTouch
√	√		
		√	\checkmark
\checkmark	\checkmark		
1	5	2	5
7	7	4	15
		√	
		\checkmark	
\checkmark	\checkmark	\checkmark	\checkmark
		\checkmark	
\checkmark	\checkmark		
\checkmark	\checkmark		✓
\checkmark	\checkmark		
		√	✓

^{*8-}button maximum is available for the square, 2-column style Palladiom keypad. Rectangular style has a 4 button maximum.

Custom Controls 35





Tabletop seeTouch

31



Custom Engraving






Palladiom




Finishes

Architectural matte finishes



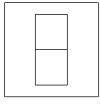
Architectural metal finishes

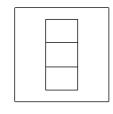


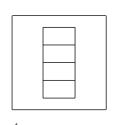
Special notes on ganging, finishes, and faceplates:

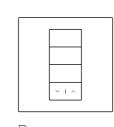
- Palladiom keypads can only be ganged with other Palladiom keypads or New Architectural accessories. Ganging is only available for U.S.-style keypads/accessories.
- Order multi-gang faceplates separately. Order base unit with or without engraving credit in matching finish.
- 4B and 3BRL button configurations are field interchangeable. All other button configurations require replacing the base unit.
- Glass faceplates are only interchangeable with other glass faceplates. Metal faceplates are interchangeable with plastic faceplates.

Square* (1-Column)





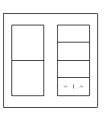


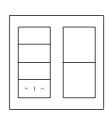


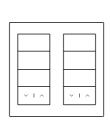
Square* (2-Column)

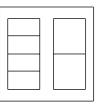


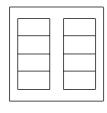


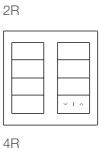


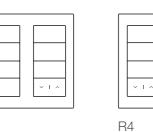






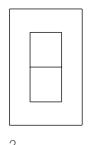


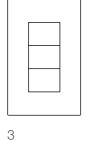





Rectangular

42









*Order Wallboxes for Square Palladiom Keypad

EBB - 1 - RD (Quantity 1) Round plastic wallbox

EBB - 15 - RD (Quantity 15)



EBB - 1 - SQ (Quantity 1) Square metal wallbox

EBB - 15 - SQ (Quantity 15)



Recommended ordering method

Submit custom engraving details at the time of purchase.

- Multi-gang faceplates use "P" for each opening (e.g. LWT-U-PP-WH).
- Order individual base units for each gang in multi-gang applications (e.g. HWQT-B-P___W-__-E).
- Faceplate styles are "U" for U.S. style and "S" for square style.
- Button and faceplate materials should match.



Example: HQWT-S-P_W-_-E



Palladiom Thermostat



Finishes

Architectural matte finishes













Clear White Glass (CWH)

Ivory (IV)



Clear Black Glass (CBL)

Beige (BE)

White (WH)

Taupe (TP)



Gray (GR)



(SI)

Almond (AL)

Brown

(BR)

Light Almond

Black (BL)

Architectural metal finishes









Bright Chrome (BC)

Satin Chrome (SC)

Bright Brass (BB)









Bright Nickel (BN)

Satin Nickel (SN)

Polished Graphite (PG)

Antique Brass (QB)

Palladiom HVAC Controller





Ordering

Order control

HQWT - T - HW - ____ - A

- Fixed back-lit engraving with icons.
- Button and faceplate materials will match.
- Ships with sealed back-box for dry wall or sheetrock walls.
- Works in stand alone until project is programmed.



Example: HQWT-T-HW-SN-A

Order Palladiom HVAC Controller

SMC55-HWQS

- Ships with wire harness for connection to HVAC equipment.
- Powered by HVAC equipment.
- System types include Fan Coil Unit, Conventional, and VRV/VRF*.
- * See App Note #585 and #627 for specific manufacturers.



Order Remote Sensors

• Optional flush mount remote sensors for HVAC Controller

LR-TEMP-FLSH

Glass faceplates

Finishes

Architectural matte finishes



Arctic White (AW)
White buttons
Backlit buttons



Mica (MC)
Black buttons
Backlit text



Argentum (AR)
Black buttons
Backlit text



Clear Glass (CWH)
White buttons
Backlit buttons

Metal finishes with black buttons and backlit text



Satin Brass (SB)



Satin Nickel (SN)



Satin Chrome (SC)



Bright Brass (BB)



Bright Nickel (BN)



Bright Chrome (BC)



Antique Brass (QB)



Antique Bronze (QZ)

Special Notes on International seeTouch:

• Glass faceplate is available for frameless keypad models only.

Colour samples shown are representations only. See product samples for exact finishes.

International seeTouch

Movie

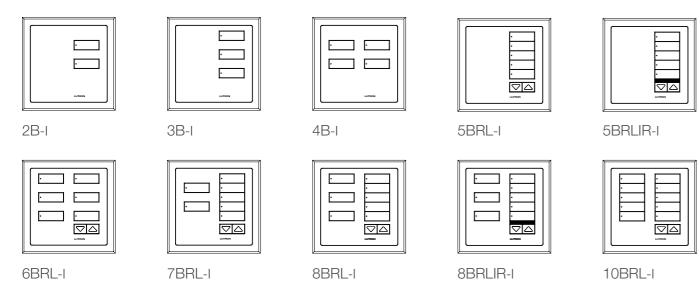
Entertain

Evening



2B-F 3B-F 4B-F 5BRL-F 5BRLR-F 6BRL-F 7BRL-F 8BRL-F 8BRLR-F 10BRL-F





Order international wallboxes

EBB - 1 - RD (Quantity 1) Round plastic wallbox

EBB - 15 - RD (Quantity 15)

EBB - 1 - SQ (Quantity 1) Square metal wallbox

EBB - 15 - SQ (Quantity 15)





Ordering

Order bulk unit


HQWIS - NB - NONE HQWIS - NBIR - NONE



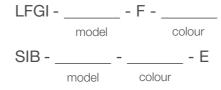
Example: HQWIS-NBIR-NONE

Order button/faceplate kit

For Architectural Matte and Metal faceplate kits:



For Glass faceplate kits:



- Select the final button configuration and colour in the HomeWorks QS software.
- The button/faceplate kit will determine the colour of the buttons and whether those buttons are backlit or have backlit text. See descriptions at right.
- Custom metal finishes and colour matching are available.
- Button/faceplate kit purchase includes an engraving credit added to the purchaser's account that can be redeemed for an engraved button kit.
- IR models not available for glass.

Example: HWIS-8BRL-F-SB



Example: SIB-8BRL-BL-E

Order engraved button kit

• Utilize the Engraving Manager in the HomeWorks QS software to specify and order your engraving and redeem the engraving credit for an engraved button kit.



Backlit text

Entertain
Dining
Art Lights
Evening
Off

Backlit buttons



Architectural seeTouch



Finishes

Architectural matte finishes



White (WH)
White buttons
Backlit buttons



Beige (BE)
Beige buttons
Backlit buttons



Light Almond (LA) Light Almond buttons Backlit buttons



Almond (AL) Almond buttons Backlit buttons



Ivory (IV)
Ivory buttons
Backlit buttons



Taupe (TP)
Taupe buttons
Backlit buttons



Gray (GR)
Gray buttons
Backlit buttons



Sienna (SI)
Brown buttons
Backlit text



Brown (BR)
Brown buttons
Backlit text



Black (BL)
Black buttons
Backlit text

Architectural metal finishes with black buttons and backlit text



Bright Chrome (BC)



Satin Chrome (SC)



Bright Brass (BB)



Satin Brass (SB)



Antique Brass (QB)



Antique Bronze (QZ)



Bright Nickel (BN)



Satin Nickel (SN)



Black Anodized Aluminum (BLA)



Brass Anodized Aluminum (BRA)



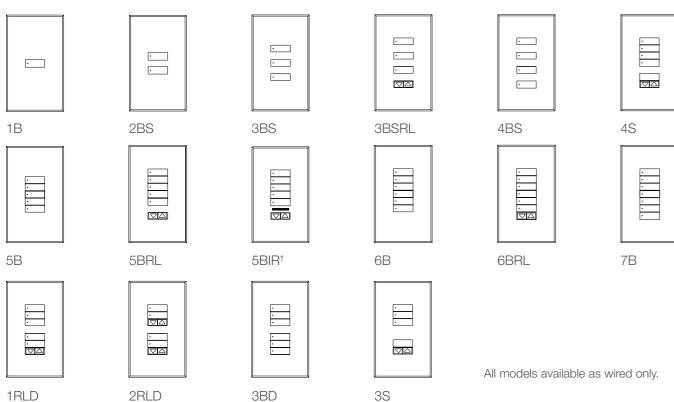
Clear Anodized Aluminum (CLA)



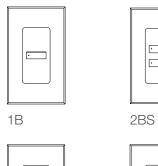
Special notes on finishes and faceplates:

- Insert-style keypads with metal finishes have a matte black, plastic insert.
- Order multi-gang metal faceplates separately. Order both the control and the button kit in Black (BL).
- Metal finishes only need to be specified once in single-gang installations. Order either:
- (a) control with a metal finish and black button kit OR
- (b) base unit and engraved button kit in Black (BL) and single-gang faceplate

Non-insert



Insert






5B



1RLD*







2RLD*













· ·

3BSRL*

All models available as wired and RF unless otherwise noted.

4BS

6BRL*

4S*

7B

*Model available as RF hybrid keypad. †IR model is wired only.

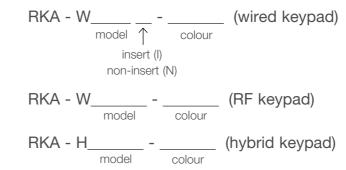
Order control





• Keypads ship with an engraving credit as well as blank buttons for temporary use until an engraved button kit is installed.

Redeem engraving credit for engraved button kit



- Select the final button configuration and colour in the HomeWorks QS programming screen.
- The button kit will determine the colour of the buttons and whether those buttons are backlit or have backlit text. See examples at right.
- Utilize the Engraving Manager in the HomeWorks QS software to specify and order your engraving and redeem the engraving credit for an engraved button kit.



RKA-5BRLN-WH-E





RF Example:

Backlit text

Backlit buttons

Alternate ordering method (wired keypads only)

- If engraving is known when ordering the control, you can purchase it without buttons at a lower cost (see image and models at right).
- · Order the button kit with engraving for each keypad.

• Order faceplate separately through Lutron customer service.



HQW-NB-NONE HQW-NBIR-NONE



Signature Series





Architectural matte metal finishes



White (WH)


Architectural metal finishes with black buttons and backlit text



Special note on Signature Series:

• Signature Series keypads are designed to be installed without ganging in a Signature Series wallbox (sold separately).

Colour samples shown are representations only. See product samples for exact finishes.





Order base unit

HQWAS -____ (Signature Series wired base unit)

LED colour
(B) blue LEDs
(G) green LEDs

• Base unit ships with temporary faceplate without buttons.



Signature Series base unit Example: HQWAS-B

Order button/faceplate kit

LFS - W____ - ___ (faceplate)

• Faceplate ships with blank buttons for temporary use until an engraved button kit is installed. Order engraved button kit separately.



Signature Series faceplate Example: LFS-W4BS-SN

Order engraved button kit

RKS - W____ - ___ - E

- Faceplate colour chosen in step 2 determines the colour of the buttons and whether those buttons are backlit or have backlit text. See examples at right.
- Utilize the Engraving Manager in the HomeWorks QS software to specify and order your engraving.
- Buttons are available in White (WH) and Black (BL).



Example: RKS-W5BRL-BL-E







Backlit buttons White buttons (WH)

Order Signature Series wallboxes

WBOX - SA1 - Q1 Signature Series wallbox





Architrave



Finishes

Architectural matte metal finishes



White (WH)

Architectural metal finishes with black buttons










(SB)





(QZ)





(SC)





Aluminum

(BRA)



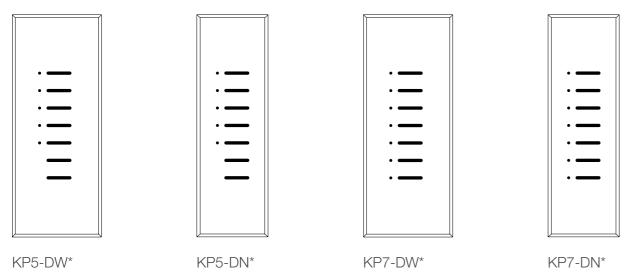
(QB)

Clear Anodized Aluminum (CLA)

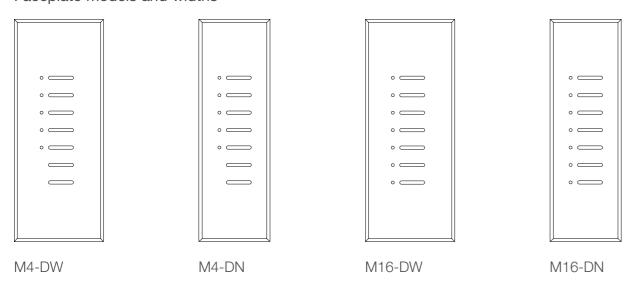
Colour samples shown are representations only. See product samples for exact finishes.

Models _

Base unit models and widths



Faceplate models and widths



^{*}Base unit model has a temporary faceplate.

Ordering

Order base unit

HQWA - ____ - ___ - ___ (Architrave wired base unit with button kit)

- Model available in 5-button raise/lower (KP5) or 7-button (KP7).
- Width options include door narrow (DN) and door wide (DW).
- Colour specifies button colour, available in Black (BL) and White (WH).
- Unit ships with a temporary plastic faceplate.





Example: HQWA-KP7-DW-BL and temporary plastic faceplate

Order engraved faceplate

AR - ____ - ___ - E (Architrave engraved faceplate)

- Model available in 5-button raise/lower (M4) or 7-button (M16).
- Width options include door narrow (DN) and door wide (DW).
- Faceplates available in matte White (WH) and metal finishes.
- Utilize the Engraving Manager in the HomeWorks QS software to specify and order your engraving.



Example: AR-M16-DW-BB-E

Order Architrave wallboxes

• 241399 Architrave wallbox





Pico Controls



Finishes

Matte textured finishes







Arctic White (TAW)

/) Black (TBL)

Architectural metal, glass, and polymer finishes for Pico wallplates







Satin Nickel (SN)

Satin Brass (SB)

Bright Brass (BB)







Clear White Glass (CWH)

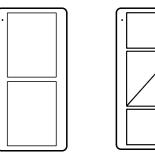
Arctic White (TAW)

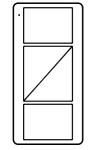
Black (TBL)

Colour samples shown are representations only. See product samples for exact finishes.

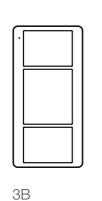
Models

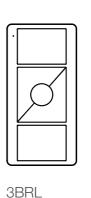
Light

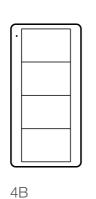




2BRL

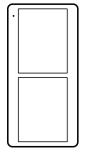


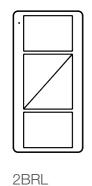


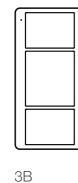


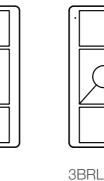
2B

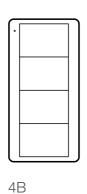
Blind





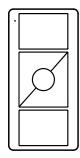






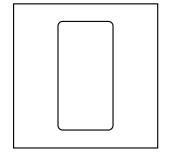
Audio

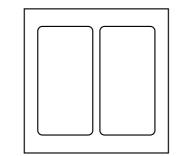
2B



3BRL

Faceplates





S2

Order Pico Remote

PK2 - ____ - ___ - ___ engraving

- Model specifies button configuration.
- Colour specifies remote colour, available in Textured Black (TBL), Arctic White (TAW).
- Refer to specification sheet for engraving details.



Example: PK2-3BRL-TAW-L01

Order Faceplate

model opening colour

- Model specifies faceplate finish LPFP (architectural metal and polymer) and LFGP (glass).
- Opening specifies the number of openings.
- Colour specifies faceplate colour, available in Satin Nickel (SN), Satin Brass (SB), Bright Brass, Clear White Glass (CWH), Textured Black (TBL), Arctic White (TAW).



Example: LPFP-S1-SN

Order Pedestal

L - PED

- Number specifies the number of mounts (1-3).
- Colour specifies pedestal colour, available in Black (BL) and White (WH).



Example: L-PED1-WH

S1



Tabletop seeTouch



Finishes

Colours





Snow (SW)

Midnight (MN)

Metal faceplates with black buttons and backlit text









Satin Brass (SB)

Bright Brass (BB)

Antique Brass (QB)

Antique Bronze (QZ)









Satin Nickel (SN)

Bright Nickel (BN)

Aluminum (BLA)

Satin Chrome (SC)

Bright Chrome (BC)



Clear Anodized

Aluminum (CLA)





Black Anodized

Brass Anodized Aluminum (BRA)

Colour samples shown are representations only. See product samples for exact finishes.

Models

Control models





T5CRL**



T10RL*



T10CRL**

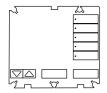


T15RL

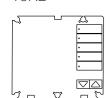


T15CRL**

Button kit models



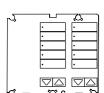
T5RL*



T5CRL**



T10RL*



T10CRL**

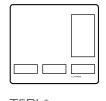


T15RL*



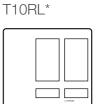
T15CRL**

Faceplate kit models



T5RL*





T10CRL**



T15RL*



T15CRL**

Order control

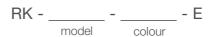
HQR -		-	
	model		colour

- Controls are available in Snow (SW) and Midnight (MN).
- · Select the button configuration and colour in the HomeWorks QS software.
- Keypads ship with blank buttons and labels for temporary use until an engraved button kit is installed. Keypad purchase includes an engraving credit added to the purchaser's account that can be redeemed for an engraved button kit.



Example: HQR-T10RL-MN

Redeem engraving credit for engraved button kit



- The keypad model and colour chosen in step 1 determines the colour and configuration of the buttons and whether those buttons are backlit or have backlit text. See examples at right.
- Utilize the Engraving Manager in the HomeWorks QS software to specify and order your engraving and redeem the engraving credit for an engraved button kit.



Example: RK-T10RL-MN






Backlit text

Backlit buttons

For metal faceplates



- If a metal faceplate is desired, purchase a midnight (MN) tabletop keypad and a separate metal faceplate.
- Omit the "-E" unless engraving on the faceplate is desired.



Example: LFK-T10RL-SN

34

T5CRL**

^{*}Models have a master raise/lower button functionality which affects the last button pressed on the entire keypad.

^{**}Models have a column raise/lower button functionality which affects the last button pressed wuthin that column.



Custom Controls



Controls that perfectly match your design

Lutron controls have always been well known for their beautiful aesthetic, intuitive nature, and variety of standard choices. We also understand that standard options do not always fit the bill. For projects that require specific design elements, or an exceptionally high degree of detail, we can help you create a unique control for each and every space:

- create exactly the right look for a space
- customize functionality to suit your client's needs
- enhance the interactive experience for occupants by providing unique, intuitive controls



Palladiom Single Button Keypad

Option 1: Choose an existing custom design

Review options at **www.lutron.com/CustomControls**, then contact our customer service team for additional options. Consider customizing certain elements, such as colour, finish, and engraving.

Option 2: Create a new custom design

Send us a sketch or mark-up of an image of an existing Lutron control, then contact our customer service team to start a conversation. We will work with you on the design parameters and feasibility.



Custom Engraving



Add personalized engraving to any control

As a finishing touch, you can add custom engraving. Text, icons, and images are all possible.

Icons and images

The following icons are a sample of our laser-engraving capabilities and are offered in either dark grey or white text. These icons appear on engraving sheets as a sample of options for custom engraving.*



Fonts and languages

Engraving guidelines


or request a font by name.

The engraved font can be changed from the standard Helvetica to nearly any font, including characters from any language.

For images and icons, files must be provided in .dxf or

For custom fonts, you can provide true-type font files

high-res .pdf format. In some cases, images and icons may need to be resized to fit appropriately on a button or faceplate.





Welcome











Engraving available in dark gray or white text

^{*}Palladiom keypads support a limited set of engraving icons and languages. Review spec sheet at www.lutron.com for more details.

Style reference guide









	Palladiom	Palladiom Thermostat	International seeTouch	Architectural seeTouch
Square Corners	√	√	✓	√
Round Corners				
Beveled Edges			√	√
Button Minimum	2	Fixed	2	1
Button Maximum	8*	Fixed	10	7
Glass Finish	√	√	√	√
Matte Finish	√	√	√	√
Metal Finish	√	√		√
Square Faceplate	√	√	√	
Rectangle Faceplate	√			✓
Narrow Faceplate				
LED Status Indicator			√	√
Backlight Status Indicator	\checkmark	√		
Dynamic Backlight	√	√		
Wired Systems	√	√	√	√
Wireless Systems				√